WORD SEARCH

Help Milk get to know all of her classmates by circling their names!

0	G	Х	0	Р	E	С	Т	0	W	W	A
G	Z	В	J	S	U	K	U	Х	D	Т	V
В	0	В	E	Р	0	В	Ν	D	В	Q	Y
Ι	Z	E	С	А	Р	В	А	С	М	V	L
F	Η	А	W	V	Ν	Р	E	Т	Κ	V	U
С	Κ	W	Η	U	0	S	Р	E	U	Ι	N
E	0	С	Ι	А	А	Т	Η	K	E	С	С
С	E	L	E	R	Y	L	А	W	G	Η	F
Ι	Y	В	А	Q	E	E	K	Т	G	L	V
G	Р	С	E	L	F	F	А	W	0	М	R
Ι	С	D	W	Ν	М	Ι	Ν	D	G	Р	Р
Η	D	E	F	U	А	Т	В	0	D	Q	Y
М	S	Y	Z	Р	Х	E	Ι	U	Z	D	В
В	С	G	М	U	В	В	Ν	Р	G	А	K
Y	E	K	Т	Ν	Z	U	0	М	E	Ι	W
D	U	R	G	Y	U	Х	А	K	М	Х	E

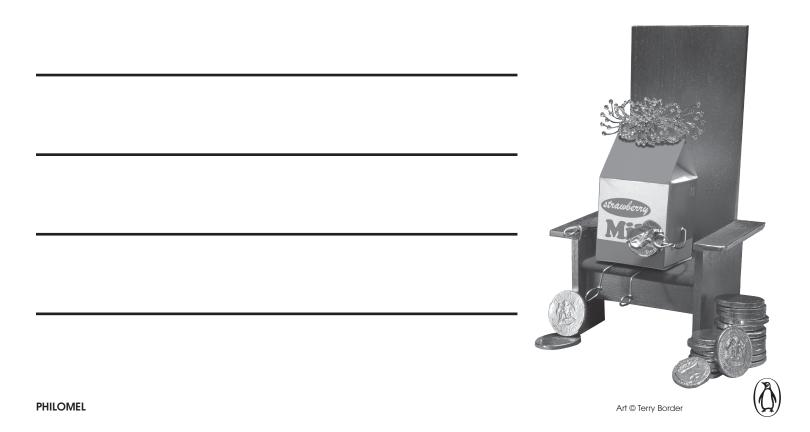
BEANS CELERY CUPCAKE EGG POTATO WAFFLE

CELERY CHEESE EGG PEANUT




WRITING

Milk wants to be a queen when she grows up. Write what you want to be when you grow up and why.



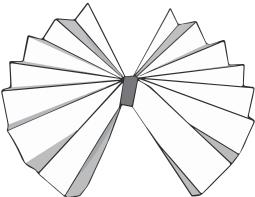
DRAWING

Milk draws a picture of her family for class. Using the space below, draw a picture of your family!



Art © Terry Border

CREATE YOUR OWN HAIR BOW!



WHAT YOU'LL NEED:

Scissors

Colored pencils or crayons

Rubber band, craft tape, or stapler with staples

INSTRUCTIONS:

- 1. Cut out the below rectangle and color it in on both sides.
- Begin folding the paper on alternating sides, like you're making a paper fan or accordion
- Finish folding paper and fasten the middle together with a rubber band, tape, or staples
- 4. Fan out the ends of the paper to make a bow shape.
- 5. Pin it to your hair, and enjoy!

